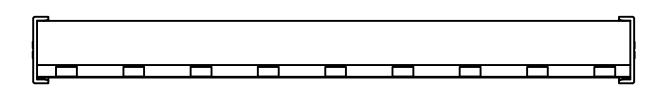
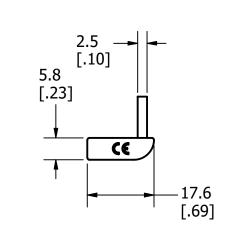
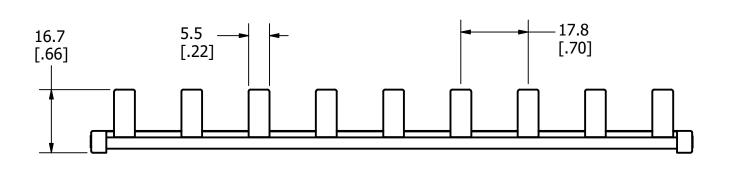

	REVISION						
REV	DATE	DESCRIPTION					
Α	10/13/22	525740GCP - RELEASE MRY					









1									
NO	COMPONE	NT NO	DES	CRIPTION	QTY/M	U/M			
BILL OF MATERIAL									
<s></s>		CRITICAL CHARACTERISTIC FOR PART SAFETY/COMPLIANCE							
•		DENOTES CRITICAL CHARACTERISTICS.							
СРК		DENOTES CPK DIMENSIONS, -MINIMUM CPK VALUE							
(ড্যা)		DENOTES A CHARACTERISTIC THAT PROVIDES AN INDICATION OF PROCESS PERFORMANCE. PROCEDURE FOR MEASUREMENT AND TRACKING TO BE DEFINED IN LITTELFUSE INSPECTION INSTRUCTIONS.							
СР		DENOTES CP DIMENSIONS, -MINIMUM CP VALUE MUST BE WITHIN THE DIMENSIONAL LIMITATIONS SHOWN ON DRAWING AND INITIALLY LOCATED TO ALLOW FOR MAXIMUM TOOL LIFE.							
MATL :	SPEC			FINISH					
DRW JMOLER			DATE	SCALE	FINISH GOOD WT				
			10/3/2022	NTS	GRAMS/PIECE				
LINESC OTHERWISE SPECIEIED DIMENSIONS ARE IN MILLIMETERS. DIMENSIONS IN									

UNLESS OTHERWISE SPECIFIED, DIMENSIONS ARE IN MILLIMETERS, DIMENSIONS IN BRACKETS [ ] ARE INCHES DIMENSIONING AND DO NOT INCLUDE PLATING. TOLERANCING TO BE INTERPRETED IN ACCORDANCE WITH ANSI Y14.5M-1994

3RD ANGLE PROJECTION  $\oplus \Box$ 

TITLE

1PH9P25MM OUTLINE



DRWG NO.

SHEET 1 OF 1 OL-1PH9P25MM